

### FRAUNHOFER INSTITUTE FOR PHYSICAL MEASUREMENT TECHNIQUES IPM



1/2 Composite materials as used in shipbuilding and wind turbines can be tested contact-free and non-destructively using terahertz measurement techniques.

# Fraunhofer Institute for Physical Measurement Techniques IPM

Materials Characterization and Testing Fraunhofer-Platz 1 67663 Kaiserslautern

#### Contact

Dr. Joachim Jonuscheit Deputy Head of Department Phone +49 631 2057-4011 joachim.jonuscheit@ipm.fraunhofer.de

#### www.ipm.fraunhofer.de/en/terahertz



www.TeraTec.org/en

# **COMPOSITE MATERIALS** NON-DESTRUCTIVE TESTING USING TERAHERTZ MEASUREMENT TECHNIQUES

Composite materials such as glass-fiber reinforced or carbon-fiber reinforced plastics (GFRP/CFRP) are being used increasingly as a result of their special properties. The testing of these materials makes high demands on the selected test procedure. Using terahertz measurement techniques, it is possible to test composite materials on the surface and inside. Variations in thickness, defects, cavities, inclusions and pores can be reliably and clearly detected using this measurement technology.

Terahertz measurements are contact-free and do not require any additional coupling medium, thus avoiding the not-uncommon problem of residue removal. In contrast to contact-free X-ray techniques, terahertz measurement techniques present no health risks.

#### The system


- Robust design with long-term stability
- Can easily be tailored to the measuring task
- User-friendly operator and analysis interface

#### The benefits

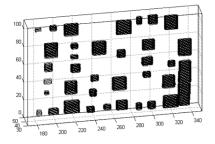
- Contact-free: the specimen does not come into contact with any coupling medium
- Specimens with internal cavities can be analyzed
- Inspection of metal/plastic combinations
- Measurement in transmission and reflection configuration
- Simple integration of compact measurement modules into existing production and quality systems

#### Radiation protection

Radiation harmless to health

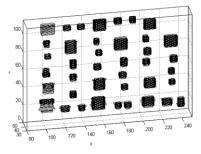






GFRP A-sandwich specimen with a foam structure\* with various internal defects. Sample size (mm): 340 x 200; defect size (mm): 6 x 6 to 25 x 25. Right: result of automatic defect detection.





GFRP C C-sandwich specimen with a honeycomb structure\* with various internal defects. Sample size (mm): 340 x 200; defect size (mm): 6 x 6 to 25 x 25. Right: result of automatic defect detection.

GFRP sample with a honeycomb structure: internal structure can be verified in the base plate. Sample size (mm): 510 x 510 x 10.

\* EU-Projekt DOTNAC (FP7-AAT-2010-RTD-1)

# Inspection of composite materials

# Detection of

- inhomogeneities
- cracks
- inclusions
- cavities and defects inside the material
- internal structures

CFRP cannot be tested in transmission as a result of its electrical conductivity.

# Our offer

\_\_\_\_

- Consultation on technology and application aspects
- Initial tests free measurements in our application lab
- Feasibility studies technically and economically
- Measuring studies for industry and research
- Development from single components to individual complete systems
- Equipment rent for limited-period tasks
- Measurements on customer's site with mobile systems on any large objects

**3/4** Inclusions in the GFRP pipe can be detected by testing with terahertz measurement techniques.